Ministry of Health and Family Welfare

## India vaccinates close to 8 million beneficiaries against COVID19 in 28 days

## 8 States have vaccinated more than 4L beneficiaries each

## No COVID19 death in 17 States/UTs in last 24 hours

Posted On: 13 FEB 2021 11:27AM by PIB Delhi

India has vaccinated close to 80 lakh beneficiaries in its fight against COVID19.

As on 13<sup>th</sup> February, 2021, till 8:00 AM, **79,67,647** beneficiaries have received the vaccination under the countrywide COVID19 vaccination exercise.

Out of these, **5,909,136** are Health Care Workers and **2,058,511** are Front Line Workers. **1,64,781** sessions have been conducted so far.

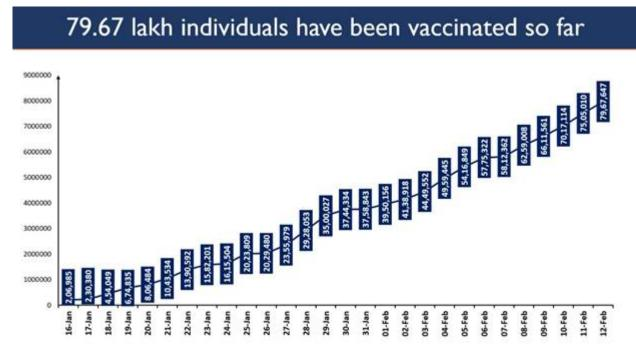
S. No.	States/UTs	<b>Beneficiaries Vaccinated</b>
1	A & N Islands	3,454
2	Andhra Pradesh	3,51,993
3	Arunachal Pradesh	15,098
4	Assam	1,25,038
5	Bihar	4,71,683
6	Chandigarh	8,017
7	Chhattisgarh	2,47,745

8	Dadra & Nagar Haveli	2,890
9	Daman & Diu	1,095
10	Delhi	1,77,439
11	Goa	12,949
12	Gujarat	6,67,073
13	Haryana	1,94,124
14	Himachal Pradesh	79,166
15	Jammu & Kashmir	1,11,470
16	Jharkhand	1,88,095
17	Karnataka	4,91,552
18	Kerala	3,45,197
19	Ladakh	2,854
20	Lakshadweep	1,776
21	Madhya Pradesh	5,26,095
22	Maharashtra	6,49,660
23	Manipur	19,563
24	Meghalaya	12,797
25	Mizoram	11,332
26	Nagaland	9,125
27	Odisha	3,99,670

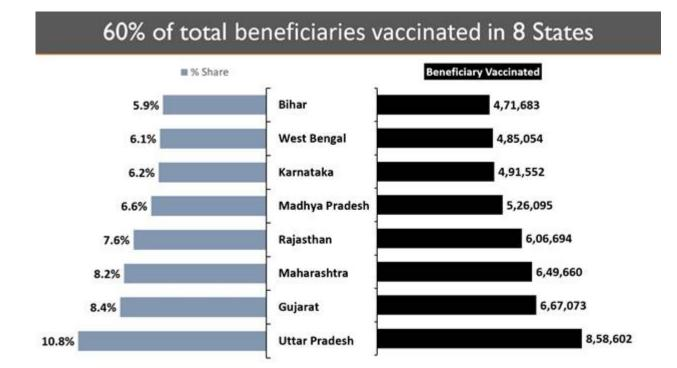
28	Puducherry	5,510
29	Punjab	1,01,861
30	Rajasthan	6,06,694
31	Sikkim	8,335
32	Tamil Nadu	2,27,542
33	Telangana	2,78,250
34	Tripura	65,288
35	Uttar Pradesh	8,58,602
36	Uttarakhand	1,04,052
37	West Bengal	4,85,054
38	Miscellaneous	99,509
	Total	79,67,647

On Day 28 (12<sup>th</sup> Feb 2021) of the vaccination drive, **4,62,637** beneficiaries (HCWs- 94,160 and FLWs- 3,68,477) were vaccinated across **10,411** sessions.

The number of beneficiaries being vaccinated every day has shown a consistent enhancement.

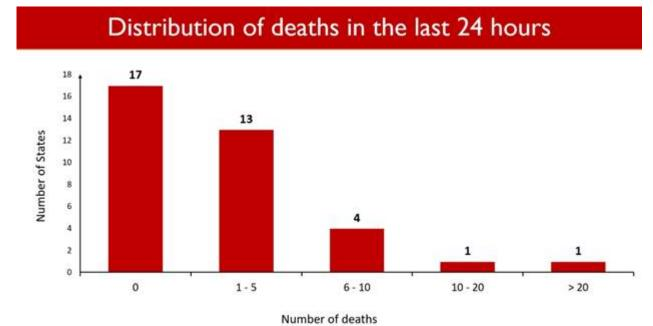


8 States account for **60% (59.70%)** of the total beneficiaries vaccinated in India. These 8 States have vaccinated more than 4,00,000 beneficiaries each. Uttar Pradesh alone accounts for 10.8% (8,58,602 beneficiaries) of the total beneficiaries in India.



The distribution of daily deaths among States/UTs in the last 24 hours also reflects a significant decline with **17 States/UTs not reporting any new COVID19 deaths** while 13 States/UTs have reported between 1-5 new deaths.

Press Information Bureau



**17 States/UTs** which have not reported any new deaths in the last 24 hours are Telangana, Odisha, Jharkhand, Puducherry, Chandigarh, Nagaland, Assam, Manipur, Sikkim, Meghalaya, Ladakh (UT), Mizoram, A&N Islands, Tripura, Lakshadweep, Arunachal Pradesh and D&D & D&N.

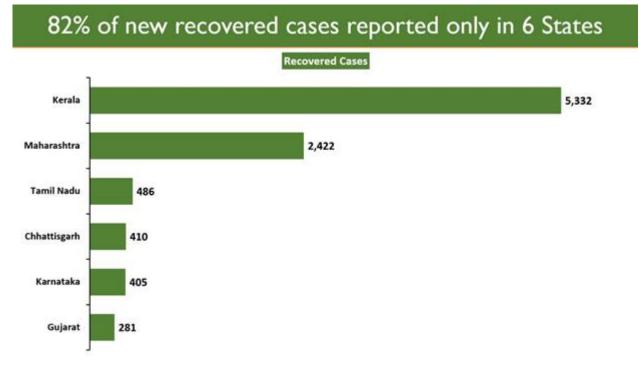
India's total Active Caseload currently stands at **1.36 lakh (1,36,571)** today. The active caseload now consists of just **1.25%** of India's total Positive Cases.

A total of 1.06 Cr (1,06,00,625) people have recovered so far. 11,395 patients have recovered and got discharged in the last 24 hours. The National Recovery rate is 97.32%.

81.93% of the new recovered cases are observed to be concentrated in 6 States.

Kerala has reported the maximum number of single day recoveries with 5,332 newly recovered cases. 2,422 people recovered in Maharashtra in the past 24 hours followed by 486 in Tamil Nadu.

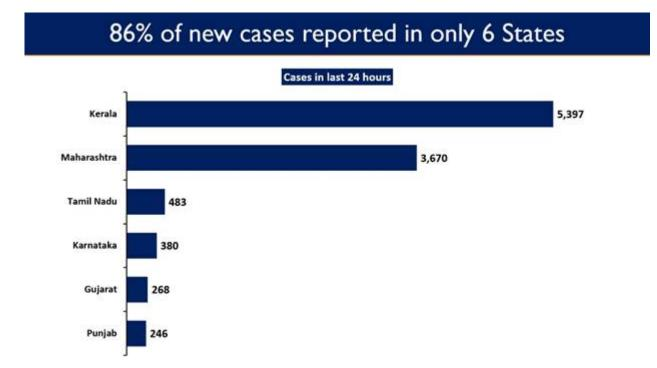
Press Information Bureau



12,143 daily new cases registered in the last 24 hours.

## 86.01% of the new cases are from 6 States.

Kerala continues to report the highest daily new cases at 5,397. It is followed by Maharashtra with 3,670, while Tamil Nadu reported 483 new cases.



103 deaths were recorded in the last 24 hours.

Six States account for **80.58%** of the new deaths. Maharashtra saw the maximum casualties (36). Kerala follows with 18 daily deaths, while Karnataka and Punjab reported 8 deaths each.

Press Information Bureau

